Product information presented here reflects conditions at time of publication. Consult factory regarding discrepancies or inconsistencies.



SECTION: 2.15.020 FM2778 0515 Supersedes 0315

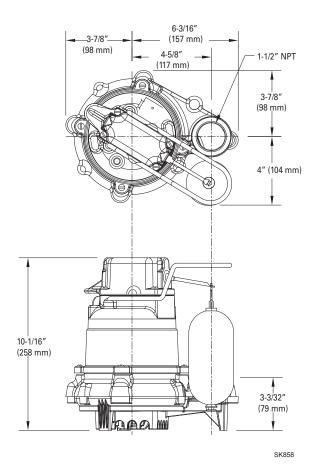
TECHNICAL DATA SHEET

MIGHTY-MATE SERIES

Cast Iron Models 53, 57 and Bronze Models 55, 59 Submersible Effluent / Dewatering Pumps

PRODUCT SPECIFICATIONS

MOTOR	Horse Power	3/10				
	Voltage	115 or 230				
	Phase	1 Ph				
	Hertz	60 Hz				
	RPM	1550				
	Туре	Shaded pole				
	Insulation	Class B				
	Amps	4.8 - 9.7				
	Operation	Automatic or nonautomatic				
	Auto On/Off Points	7-1/4" (18.4 cm) / 3" (7.6 cm)				
	Discharge Size	1-1/2" NPT				
	Solids Handling	1/2" (12 mm) spherical solids				
₽	Cord Length	9' (3 m) automatic, 15' (5 m) nonautomatic				
PUMP	Cord Type	UL listed, 3-wire, grounded plug				
4	Max. Head	19.25' (5.9 m)				
	Max. Flow Rate	43 GPM (163 LPM)				
	Max. Operating Temp.	130° F (54° C)				
	Cooling	Oil filled				
	Motor Protection	Auto reset thermal overload				
	Сар	Cast iron or bronze				
	Motor Housing	Cast iron or bronze				
	Pump Housing	Cast iron or bronze				
တ	Base	Cast iron, bronze or engineered thermoplastic				
7	Upper Bearing	Sleeve bearing				
2	Lower Bearing	Sleeve bearing				
MATERIALS	Mechanical Seals	Carbon and ceramic				
	Impeller Type	Non-clogging vortex				
	Impeller	Plastic, cast iron or bronze				
	Hardware	Stainless steel				
	Motor Shaft	AISI 1215 cold rolled steel				
	Gasket	Neoprene				



 $\label{eq:NOTE:Seemodel comparison chart for specific details.}$



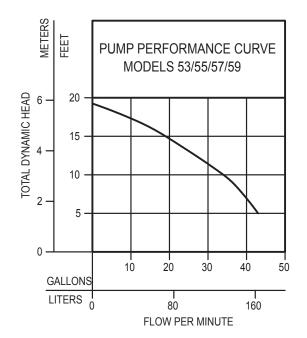




© Copyright 2015 Zoeller® Co. All rights reserved.

TOTAL DYNAMIC HEAD FLOW PER MINUTE

МО	DEL	53/55/57/59			
Feet	Meters	Gal.	Liters		
5	1.5	43	163		
10	3.0	34	129		
15	4.6	19	72		
Shut-off I	Head:	19.25 ft.(5.9m)			



009897

Model	MODEL COMPARISON										
	Seal	Mode	Volts	Ph	Amps	HP	Hz	Lbs	Kg	Simplex	Duplex
M53/M55	Single	Auto	115	1	9.7	3/10	60	23	10	1	
N53/N55	Single	Non	115	1	9.7	3/10	60	23	10	2	3 & 4
* BN53	Single	Auto	115	1	9.7	3/10	60	25	11	*	
* BE53/BE57	Single	Auto	230	1	4.8	3/10	60	24 / 30	11 / 13	*	
D53	Single	Auto	230	1	4.8	3/10	60	23	10	1	
E53/E55	Single	Non	230	1	4.8	3/10	60	22	10	2	3 & 4
M57/M59	Single	Auto	115	1	9.7	3/10	60	29 / 33	13 / 15	1	
N57/N59	Single	Non	115	1	9.7	3/10	60	28 / 29	12 / 13	2	3 & 4
* BN57	Single	Auto	115	1	9.7	3/10	60	30	13	*	
D57/D59	Single	Auto	230	1	4.8	3/10	60	30 / 33	13 / 15	1	
E57/E59	Single	Non	230	1	4.8	3/10	60	28 / 29	12 / 13	2	3 & 4
E59	Single	Non	230	1	4.8	3/10	60	29	13	2	3 & 4

^{*} Single piggyback switch included.

SPECIAL MODEL FEATURES

Additional cord lengths are available in 15' (5 m), 25' (8 m) and 35' (11 m). 50' (15 m) cord lengths available for 230 V units only.

BE and BN models include a piggyback variable level pump switch.

Model 53: cast iron switch case, motor and pump housing, a plastic impeller and base. Model 57: all cast iron construction with a cast iron impeller. Model 55: bronze switch case, motor and pump housing, a plastic impeller and base. Model 59: bronze construction with a bronze impeller. Optional pump stand (P/N 10-2421).

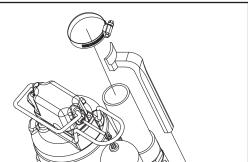
SELECTION GUIDE

- 1. Integral float-operated mechanical switch, no external control required.
- 2. Single piggyback variable level float switch or double piggyback variable level float switch. Refer to FM0477.
- 3. See FM0712 for correct model of Electrical Alternator.
- 4. Variable level control switch 10-0743 used as a control activator with electrical alternator (3) or (4) float system.

OPTIONAL PUMP STAND P/N 10-2421

- Reduces potential clogging by debris
- Replaces rocks or bricks under the pump
- Made of durable, noncorrosive ABS
- Raises pump 2" (5 cm) off bottom of basin
- Provides the ability to raise intake by adding sections of 1½" or 2" (DN40 or DN50) PVC piping
- Attaches securely to pump
- Accommodates sump, dewatering and effluent applications

NOTE: Make sure float is free from obstruction.



▲ CAUTION

All installation of controls, protection devices and wiring should be done by a qualified licensed electrician. All electrical and safety codes should be followed including the most recent National Electrical Code (NEC) and the Occupational Safety and Health Act (OSHA).

© Copyright 2015 Zoeller® Co. All rights reserved.

